

CUT-BY-CUT INSTRUCTIONS

Please note, chain mail gloves are always recommended when cutting.



Top Butt

PRIMAL Sirloin

CUTS FROM SUBPRIMAL

- Coulotte Roast / Coulotte Steaks
- Top Sirloin Steaks
- Baseball Steaks
- Cube Steak / Stew Meat / Kabobs

TRAY RECOMMENDATIONS 2D, 4D and 8S

TOOLS NEEDED

• 6" Trim Knife

• 10" Steak Knife

BUTCHER'S NOTE

Increase margin and value for your meat department by trimming off as little lean meat as possible!



SCAN HERE to see a step-by-step video and for more cutting guides, visit

nationalbeef.com/cmc-index





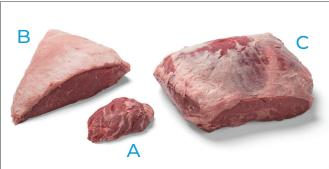
STEP 1

Using the tip of a sanitized knife, poke a hole in the plastic and remove primal. Discard packaging and lay primal flat on a clean cutting board.



STEP 2

Visually inspect and remove the mouse meat from the sirloin side. Locate the seam and separate the coulotte muscle.



STEP 3

Remove the nerves and fat from the mouse meat (A) and use for **cube steak** or **stew meat**. Remove all excess fat and silverside from the bottom of the coulotte muscle (B). Carefully preserve as of the much lean meat as possible. Leave whole and tray as coulotte **roast** or face each end against the grain and cut, trim and tray 1/2" **steaks** down the entire piece. Remove the fat from the end pieces and use for **cube steak** or **stew meat**.

See next page to continue processing the sirloin (C).







CUT-BY-CUT INSTRUCTIONS

PAGE 2 OF 2

(CONTINUED)

Top Butt

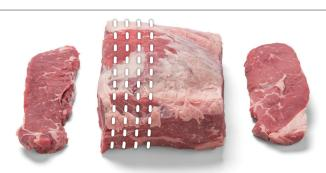


SCAN HERE to see a step-by-step video and for more cutting guides, visit

nationalbeef.com/cmc-index



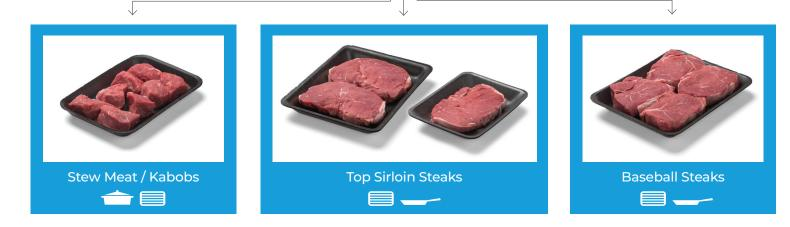
America's Premier Beef Company®



STEP 4

Clean the remaining piece of any imperfections including excess fat, silverside, or bone felt. Face each end of the sirloin against the grain. Remove the nerves and excess fat from these end pieces and use for **stew meat** or **kabobs**.

Cut and trim steaks up to 1" thick down the entire piece. Tray whole for **top sirloin steaks** or cut in half and tray for **baseball steaks**.



CONSUMER INSIGHTS

This less tender, but very flavorful cut is the perfect mid-week or value grilling option for many consumers.